

#### Sree Balaji Dental College and Hospital



Pallikaranai, Chennai - 600100

From Dr Nalini Aswath, Professor and Head, Department of Oral Medicine and Radiology, Sree Balaji Dental College and Hospitals, Bharath Institute of Higher Education and Research, Chennai.

To The Principal, Sree Balaji Dental College and Hospitals, Bharath Institute of Higher Education and Research, Chennai.

#### Sub: Permission to conduct value-added course: Certificate Course on Radio Diagnosis

Dear Sir,

With reference to the subject mentioned above, the department proposes to conduct a value-added course titled: Certificate Course on Radio Diagnosis on 09/04/2018. We solicit your kind permission for the same.

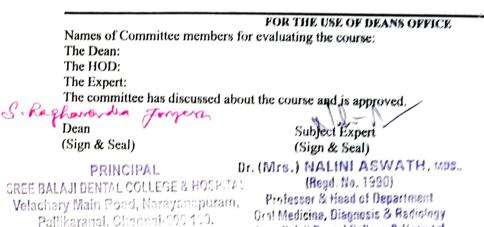
Stee Balaii Dental College & Hospital

CHENNAL-500 100-

Kind Regards

An lavi

Dr Nalini Aswath



Alaha An

HOD (Sign & Seal) Head of the Department Department of Oral Nedicine & Radiology Sree Balaji Dental College & Hospital Velachery Main Road, Narayanapuram, Pallikaranai, Chennai-600 100.

02/02/2018



# **SREE BALAJI DENTAL COLLEGE & HOSPITAL**

(AFFILIATED TO BHARATH UNIVERSITY)

VELACHERY MAIN ROAD, NARAYANAPURAM, PALLIKARANAI, CHENNAI-600 100.

То

14.02,2018

**The HOD.,** Oral Medicine and Radiology SBDCH, Chennai

Respected Madam,

With reference to your letter dated 02.02.2018, requesting to conduct value added course on "Certificate course on radio diagnosis" from 09.04.2018, permission is granted to conduct the same.

Thanking you,



With regards,

PRINCIPAL SREE BALAJI DENTAL COLLEGE & HOSPITAL Velachery Main Road, Narayanapuram, Pallikaranai, Chennai-600 100.

#### **Course Proposal**

Course Title: Certificate Course on Radio Diagnosis

Course Objective: Radiographic appearances, interpretation and diagnosis of various oral diseases

Course Outcome: To become well versed in radiographic appearance, interpretation and diagnosis of oral diseases.

Course Audience: Undergraduate and postgraduate dental students

Course Coordinator: Dr.T.Sarumathy.M.D.S.

## Course Faculties with Qualification and Designation:

1. Dr. Nalini Aswath M.D.S., Professor & HOD

2. Dr. T. Sarumathy M.D.S., Professor

### Course Curriculum/Topics with schedule (Min of 30 hours)

		Sree Balaji Dental College & Hospital		
	1	Certificate Course on Radio Diagnosis		
S.No.	Date	Торіс	Time	Hour
1	09.04.2018	Principles of Radiographic Interpretation	10am- 1pm.	3
2	10.04.2018	Role of Conventional and Advanced Imaging in the Diagnosis of various pathologies of the Maxillo Facial Complex	10am-1pm	3
3	11.04.2018	Radio Diagnosis of Pulpal, Periapical and Periodontal Lesions of the Jaw	10am-1pm	3
4	12.04.2018	Radio Diagnosis of Cysts of Jaw	10am-1pm	3
5	13.04.2018	Radio Diagnosis of Benign and Malignant Tumours of the jaw	10am-1pm	3
6	16.04.2018	Radio Diagnosis of Osteo Dystrophies	10am-1pm	3
7	17.04.2018	Radio Diagnosis of Cranio Facial Anomalies	10am-1pm	3
8	18.04.2018	Radio Diagnosis of Traumatic Injuries to the Maxilla Facial Complex	10am-1pm	3
9	19.04.2018	Radio Diagnosis of Salivary Gland Pathologies	10am-1pm	3
10	20.04.2018	Radio Diagnosis of Temporo Mandibular Joint Pathologies	10am-1pm	3

#### **REFERENCE BOOKS:**

1.Essentials Of Oral & Maxillofacial Radiology. Karjodkar Freny R.

2. Oral Radiology: Principles and Interpretation. Stuart C. White (Author), Michael J. Pharoah

# BHARATH INSTITUTE OF HIGHER EDUCATION & RESEARCH SREE BALAJI DENTAL COLLEGE & HOSPITAL

# Participant List

# Value Added Course: Certificate Course on Radio Diagnosis

S.NO	REG.NO	NAME
1	U13BD065	PERSIYA R
2	U14BD042	SHIRINE FATHIMA S
3	U15BD002	AISHWARYA V
4	U15BD003	AISWARYA M
5	U15BD004	AJITH BOSE S
6	U15BD005	AMRITHA J
7	U15BD006	ANDREW FRANCIS DEVOTTA
8	U15BD008	APPADURAI P
9	U15BD009	ARAVIND J
10	U15BD013	DHARINI J
11	U15BD014	DHIVYADHARSHINI S
12	U15BD015	DIVIRATH R
13	U15BD016	DIVYA A
14	U15BD017	DIVYA R
15	U15BD018	DOMINIC S
16	U15BD019	E PRAVEEN KUMAR

17	U15BD020	ELANTHENDRAL S
18	U15BD023	HARISH GOWTHAM S
19	U15BD025	HEMAPRIYA DARSINI J
20	U15BD027	JEFFRIN TERESA S
21	U15BD028	JENITHA J
22	U15BD029	JENNY ROSHNI R
23	U15BD031	JOHN DEEPAK T
24	U15BD032	JOSHIL ADOLF EBIRAJ S
25	U15BD034	KANTHARI E
26	U15BD035	KARTHIGA N
27	U15BD036	KASHMIRI CHOWDHURY
28	U15BD037	KAVIARASU V
29	U15BD038	KEERTHI PRIYA M
30	U15BD039	KEVIN SAMUEL V
31	U15BD040	KIRUPASHREE P
32	U15BD041	LAISHRAM JOYDEVA SINGH
33	U15BD042	MAHALAKSHMI K B
34	U15BD043	MAYURI A P
35	U15BD044	MERITA JANSI P
36	U15BD045	MOHAMED NOOR RAASHIDHA
37	U15BD046	MOHAMMED HARRIS S
38	U15BD049	MUTHU RAMAN S

39	U15BD050	MYMOON M
40	U15BD051	NANDHINI K
41	U15BD052	NIKHILMITHA T A
42	U15BD054	NITHYA NANDHINI P
43	U15BD055	PAVITHRA D
44	U15BD056	PAVITHRA E
45	U15BD057	PAVITHRA P
46	U15BD058	PHEBA ELIZAETH BABU
47	U15BD060	PRADEESH KUMAR K
48	U15BD063	PRANILA M
49	U15BD064	R MUHAMMED OVAIZ
50	U15BD065	RABIATHUL ADHIRA M
51	U15BD066	RAJASHRI C
52	U15BD067	RAMYA SHREE R
53	U15BD069	ROOHI SAMI
54	U15BD071	SAHANA K
55	U15BD072	SAI ABINAYA A
56	U15BD074	SAKTHIVEL R
57	U15BD076	SATHYASEELAN S
58	U15BD077	SATHYASRI P
59	U15BD079	SHAFIYA M
60	U15BD080	SHAJAHAN N

### Course: Certificate Course on Radio Diagnosis Date: 09/04/2018

Q 1: Please rate your overall satisfaction with the format of the course:

a, Excellent b. Very Good c. Satisfactory d. unsatisfactory

Q 2: Please rate course notes

a. Excellent b. Very Good c. Satisfactory d. unsatisfactory

#### Q 3: The lecture sequence was well planned

a. Excellent / b. Very Good c. Satisfactory d. unsatisfactory

**Q 4:** The lectures were clear and easy to understand a. Excellent b. Very Good c. Satisfactory d. unsatisfactory

**Q 5** Please rate the quality of pre-course administration and information: a.Excellent b. Very Good c. Satisfactory d. unsatisfactory

Q 6: Any other suggestions:

Comments:

OPTIONAL Section: Name RAJASHREE .C		- 1 - 1
Signature	Date	3/4/18
0		

## Course: Certificate Course on Radio Diagnosis Date: 09/04/2018

Q 1: Please rate your overall satisfaction with the format of the course: a. Excellent b. Very Good c. Satisfactory d. unsatisfactory Q 2: Please rate course notes : a. Excellent b. Very Good c. Satisfactory d. unsatisfactory

Q 3: The lecture sequence was well planned a Excellent b. Very Good c. Satisfactory d. unsatisfactory

Q 4: The lectures were clear and easy to understand a. Excellent b. Very Good c. Satisfactory d. unsatisfactory

**Q 5** Please rate the quality of pre-course administration and information: a.Excellent Very Good c. Satisfactory d. unsatisfactory

**Q 6:** Any other suggestions:

Comments:

OPTIONAL Section: Name _	Porenila. M.		
Signature		Date	09 04 2018.

### Course: Certificate Course on Radio Diagnosis Date: 09/04/2018

Q 1: Please rate your overall satisfaction with the format of the course:

a. Excellent Jr. Very Good c. Satisfactory d. unsatisfactory

Q 2: Please rate course notes :

. ,

- a. Excellent b. Very Good c. Satisfactory d. unsatisfactory
- Q 3: The lecture sequence was well planned
  - a. Excellent b. Very Good c. Satisfactory d. unsatisfactory

Q 4: The lectures were clear and easy to understand

a. Excellent 6. Very Good c. Satisfactory d. unsatisfactory

**Q 5** Please rate the quality of pre-course administration and information: a.Excellent **b**. Very Good c. Satisfactory d. unsatisfactory

Q 6: Any other suggestions:

Comments:

OPTIONAL	Section: Name _	Kanthani	£			1		
Signature _	date			Date	09	Oy	18	
							· · · ·	

Date: 09/04/2018 to 20/04/2018 Name: I law Knowdeal, S Reg No. VISBDO20 Department: Orze Medicine & Radislogy

Q 1: Please rate your overall satisfaction with the format of the course:

A Excellent b. Very Good c. Satisfactory d. unsatisfactory

- Q 2: Please rate course notes: a. Excellent **b** Very Good c. Satisfactory d. unsatisfactory
- Q 3: The lecture sequence was well planned a. Excellent b. Very Good c. Satisfactory d. unsatisfactory
- Q 4: The lectures were clear and easy to understand a. Excellent b. Very Good c. Satisfactory d. unsatisfactory
- Q 5: Please rate the quality of pre-course administration and information: a. Excellent b. Very Good c. Satisfactory d. unsatisfactory

Q 6: Any other suggestions:

#### **Comments:**

OPTIONAL Section: Name_	Elaumend	sal.	S	
Signature <u>Elen</u>	e_	Date	20.4.	2018

20/04/2018

From Dr Nalini Aswath, Professor and Head, Department of Oral Medicine and Radiology, Sree Balaji Dental College and Hospitals, Bharath Institute of Higher Education and Research, Chennai.

To The Principal, Sree Balaji Dental College and Hospitals, Bharath Institute of Higher Education and Research, Chennai

Sub: Completion of value-added course: Certificate Course on Radio Diagnosis

Dear Sir,

With reference to the subject mentioned above, the department has conducted the value-added course titled: **Certificate Course on Radio Diagnosis** from 9/04/2018 to 20/04/2018. We solicit your kind action to send certificates for the participants, that is attached with this letter. Also, I am attaching the photographs captured during the conduct of the course.

Kind Regards

Dr Nalini Aswath Head of the Department Department of Oral Medicine & Radiology Sree Balaji Dental College & Hospita Velachery Main Road, Narayanapuran Pallikasanai Charn

**Encl:** Certificates

**Photographs** 

# **Certificate of Participation For VAC ON Radio Diagnosis**





# Value Added Course on Radio Diagnosis





#### SREE BALAJI DENTAL AND DENTAL HOSPITAL PALLIKARANAI, CHENNAI-600100.

Date: From Dr.Vijay Ebenezer, Professor and Head, Oral and Maxillofacial surgery, Sree Balaji Dental College and Hospital Bharath Institute of Higher Education and Research, Chennai.

To The Dean, Sree Balaji Dental College and Hospital Bharath Institute of Higher Education and Research, Chennai. Sub: Permission to conduct value-added course: Introduction to anesthesia technology

Dear Sir,

With reference to the subject mentioned above, the department proposes to conduct a value-added course titled: Introduction to Anesthesia Technology on\_\_\_\_\_. We solicit your kind permission for the same.

Kind Regards

Dr.Vijay Ebenezer

#### FOR THE USE OF DEANS OFFICE

Names of Committee members for evaluating the course:

The Dean:

Vijay Andrew Ebenezer The HOD: R. Balalenshnon. The Expert:

The committee has discussed about the course and is approved.

O. Roghenender Fargurch Subject Expert

PRINCIPAL Subject Expert HOD REE BALAJI DE(STAL COLLEGE & HOSPITAL 'elachery Main Road, Narayanapuram, MEKTen & Seal GERY (Sign & Seal) 'elachery Main Road, Narayanapuram, MEKTen & Seal GERY (Sign & Seal) 'elachery Main Road, Narayanapuram, MEKTen & Seal GERY (Sign & Seal) Pallikaranai, Chennai-600 100: OCLLOFACIAL SURGERY Nelachery Main Road, Narayanapuram Pallikaranai, Chennai-600 100: Sree Balaji Dental College & Hospital, Velachery Main Road, Narayanapuram Pallikaranai, Chennai-600 100: Sree Balaji Dental College & Hospital, Velachery Main Road, Narayanapuram Pallikaranai, Chennai-600 100: Sree Balaji Dental College & Hospital, Velachery Main Road, Narayanapuram Pallikaranai, Chennai - 600 100



# SREE BALAJI DENTAL COLLEGE & HOSPITAL

(AFFILIATED TO BHARATH UNIVERSITY)

VELACHERY MAIN ROAD, NARAYANAPURAM, 2012 PALLIKARANAI, CHENNAI-600 100.

30.10.2017

#### Sub: Organising Value-added Course: Introduction to Date : Anesthesia Technology

With reference to the above-mentioned subject, it is to bring to your notice that Bharath Institute of Higher Education and Research, is organising "Introduction to anesthesia Technology". The course content and registration form is enclosed below."

The application must reach the institution along with all the necessary documents as mentioned. The hard copy of the application should be sent to the institution by registered/ speed post only so as to reach on or before. Applications received after the mentioned date shall not be entertained under any circumstances.

S. Raghanandre Front

Dean PRINCIPAL SREE BALAJI DENTAL COLLEGE & HOSPITAL Velachery Main Road, Narayanapuram Pallikaranai, Chennai-600 100.

Encl: Copy of Course content and Registration form.



# Course Proposal

**Course title:** Certificate course on Introduction to anaesthesia Technology **Course Objective:** To learn the basic principles of various Anaesthetic techniques

Course Outcome: To familiarize with Handling various Radiologic equipments.

Course Audience: Under graduates and post graduate students.

# BHARATH INSTITUE OF HIGHER EDUCATION AND RESEARCH SREE BALAJI DENTAL COLLEGE AND HOSPITAL VALUE ADDED COURSE : INTRODUCTION TO ANAESTHESIA TECHNOLOGY

	DURAT	TION : 30 HOURS , SES	SPONS: 6		
SL. NO.	DATE	TOPIC	SPEAKER	TIME	HOUR
1.	30/11/2017	Anatomical landmarks	Dr. Wasim	1.30 pm	5 hours
		of head & neck .	Dr. Prabhu	- 6.30	
				pm	
2.	2/12/2017	Introduction to local	Dr. Rakesh	1.30 pm	5 hours
		anaesthesia and its	Dr. Banu	- 6.30	
		pharmacology		pm	
3.	5/12/2017	Techniques of local	Dr. Saravanan	1.30 pm	5 hours
		anaesthesia.	Dr. Muthumani	- 6.30	
				pm	
4.	9/12/2017	Introduction to general	Dr.	1.30 pm	5 hours
		anaesthesia – stages,	Shanmughapriyan	- 6.30	
		pharmacology.	Dr. Wasim	pm	
5.	19/12/2017	General anaesthesia for	Dr. Balakrishnan	1.30 pm	5 hours
		head & neck surgery .	Dr. Vivek	- 6.30	
				pm	
6.	23/12/2017	Conscious Sedation &	Dr. Vijay Ebenezer	1.30 pm	5 hours
		recent advances in the	Dr. Swarnapriya	- 6.30	
		field of anaesthesia.		pm	

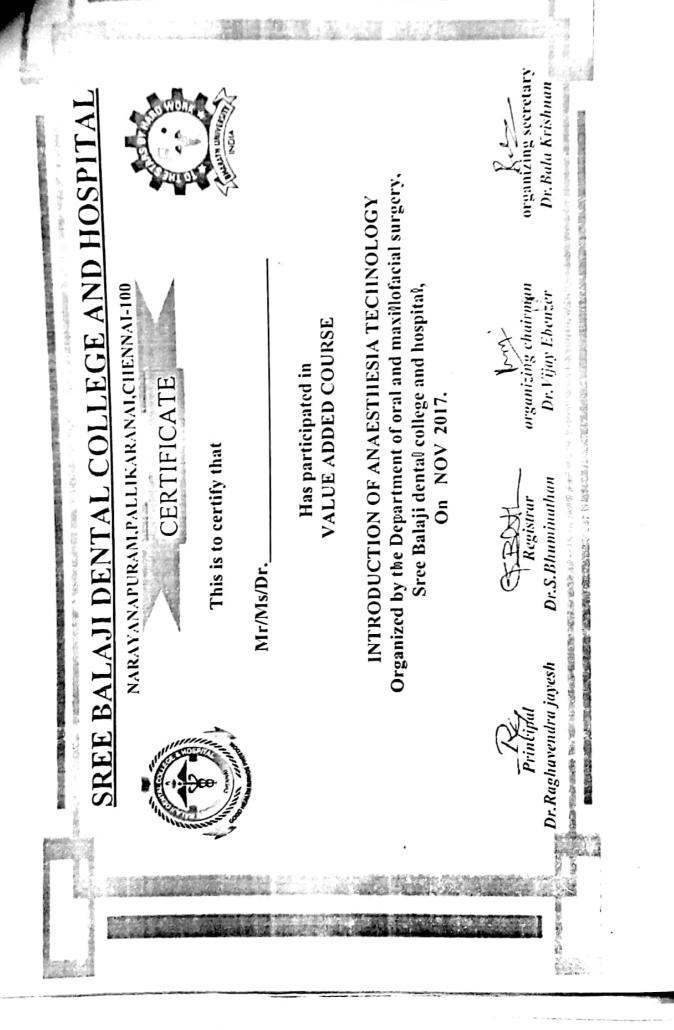
	BHARATH INSTITU	ITION OF HIGHER EDUCTION AN	DRESEARCH
	SREE BAL	AJI DENTAL COLLEGE AND HOSPI	[AL
		FARTICIPATION L ST -2017	
	VALUE ADDED COURS	ENTITE OUCTION TO ANAESTHES	IA TECHNOLOGY
S.NO	RECISTRATION NUMBER	STUDENT NAME	SIGNATURE

1	0138D022	DENDUKURI SAI RAM AKHILESH	Dundukan Sas Hum Althile
2	L13ED053	NABEELA ABDUL	N. Hedul
	U13ED055	NANDINI K J	Nandini KJ
	U136D066	PRABHAVATHI G	Prashavothi Gr.
5	U13ED094	SUGANYA S	Suguno S.
Ē	U14ED002	AEARNA DEVI A	A. Davi A.
7	U14ED006	AISHWARYA JAYAKUMAR	Aishwenya Jay Kuman.
ŝ	U148D007	AKILAMBIGAI D	Akilamkiya: D
9	U148D008	AKSHARA H	Akishiwa H
10	U14BD011	ARTHI A	Arthi A
11	U14BD012	ARUN RAAJ T	Aoun Rooj T
12	U14BD014	BALAJI ANAND S D	Balaji A.S.D.
13 ***	U14BD015	CATHERINE SARAH GRACE W	Cutherine S. Grupe W
14	U143D017	DEEPA PRIYA L M S	Deeper PLMS.
15	U14BD018	DEEPIKA K	Deepsilla K.
16	U14BD019	DEEPIKAA KATYAL	Deepihen Katzal
17	U14BD020	DEEPIKAA SHRI RV	Deepika S. RV
18	U14BD021	ELAMATHI R	Elamothi R. Elamvaluthi M
19	U14BD022	ELAMVALUTHI M	Elamvaluthi M
20	U14BD023	FATHIMA	Fathinn.


E

1

	1		
21	U14BD024	ΓΑΤΗΜΑ FAHMEETHA S	Fathing F
22	U14BD025	GEETHANJALI R	Greetbanjali R. Hannel C. P.J.
23	U14BD028	HANNAH CHRISTMIN P J	Hannel C P.J
24	U14BD020	HAREENDRANATH V	Hardendranath V
25	U145D030	HEMA R	Hema R.
26	U14BD031		Indulance they Mr.
27	U14BD032	IFRANA FATHIMA PEER MOHAMMED	Ibrana fathim P Mohand
28	U14BD033	JEFFREY AARON PAUL D	Jefrey ADD
29	U14BD034	JERRIN JACOB	Jorin J
30	U14BD035	JOHNSON J	John
31	U14BD036	KARTHICK RAJA R	Kanthick R. K.
32	U148D037	KAVIPRIYA K	Con .
33	U14BD038	KIRAN KHANNA S J	Kun (
34	U14BD030	KURINJHI A	Kinel in
35	U14BD040	LANCY R	Leif
36	U14BD941	LAVANYA A	Laurer -
37	U14BD043	LOYOLA WILLIAM B	fint -
38	U14BD045	MADHANKI M	planet have
30	U14BD046	MADHU'.IITHA S B	Keene (
40	U14BD048	I.'ANO CHITRA V S	Plin Land



Scanned with CamScanner



Course: Introduction to Anaesthesia Technology Date: 20-11-2017 Name: Nabela Reg NO. U13 BBO 53 Department: Ond and Maxillofueial Surgery

Q 1: Please rate your overall satisfaction with the format of the course:

a. /Excellent b. Very Good c. Satisfactory d. unsatisfactory

- Q 2: Please rate course notes: a. Excellent b. Very Good c. Satisfactory d. unsatisfactory
- Q 3: The lecture sequence was well planned a. Excellent b. Very Good c. Satisfactory d. unsatisfactory
- Q 4: The lectures were clear and easy to understand a/ Excellent b. Very Good c. Satisfactory d. unsatisfactory
- Q 5: Please rate the quality of pre-course administration and information: a. Excellent b. Very Good c. Satisfactory d. unsatisfactory

Q 6: Any other suggestions:

Comments:

Thank you for taking the time to complete this survey, your comments are much appreciated.

OPTIONAL Section: Name _	Naberla			
Signature	Da	ate	30/u/	17.

Pallin

Pallikaranal, Chennal - 500 100



Sree Balaji Dental College and Hospitals, Bharath Institute of Higher Education and Research, Pallikaranai, Chennai-100.

12/08/2017

From Dr Nalini Aswath, Professor& Head, Department of Oral Medicine and Radiology, Sree Balaji Dental College and Hospitals, Bharath Institute of Higher Education and Research, Chennai.

#### То

The Principal, Sree Balaji Dental College and Hospitals, Bharath Institute of Higher Education and Research, Chennai.

# Sub: Permission to conductvalue-added course: Short-term course on Radiologic Technology

Dear Sir,

With reference to the subject mentioned above, the department proposes to conduct a value-added course titled: **Short-term course on Radiologic Technology**on 30/11/2017. We solicit your kind permission for the same.

Kind Regards

Dr<sup>\</sup>Nalini Aswath

#### FOR THE USE OF DEANS OFFICE

Names of Committee members for evaluating the course:

The Dean:

The HOD:

The Expert:

The committee has discussed about the course and is approved.

S. Regherondre Zayun Dean (Sign & Seal)

Subject Expert (Sign & Seal) Samo Hu<sup>o</sup> . I .

PRINCIPAL SREE BALAJI DENTAL COLLEGE & HOSPITAT Velachery Main Road, Narayanapuram, Pallikaranai, Chennai-S00 100.

HOD

(Sign & Seal LINI ASWATH, MDS., (Regd. No. 1990) Professor & Head of Department Oral Medicine, Diagnosis & Radiology Sree Balaji Dental College & Hospital CHENNAL 600 100.



# SREE BALAJI DENTAL COLLEGE & HOSPITAL

(AFFILIATED TO BHARATH UNIVERSITY)

VELACHERY MAIN ROAD, NARAYANAPURAM, PALLIKARANAI, CHENNAI-600 100.

То

30.08.2017

**The HOD.,** Oral Medicine and Radiology SBDCH, Chennai

Respected Madam,

With reference to your letter dated 12.08.2017, requesting to conduct value added course on "Short-term course on Radiologic Technology" from 30.11.2017, permission is granted to conduct the same.

Thanking you,



With regards,

PRINCIPAL SREE BALAJI DENTAL COLLEGE & HOSPITAL Velachery Main Road, Narayanapuram, Pallikaranai, Chennai-600 100

#### **Course Proposal**

Course Title:Certificate Course on Radiologic Technology

Course Objective: To Learn the basic principles of various radiation equipments.

Course Outcome: To Familiarize handling various radiologic equipments.

**Course Audience:**Under Graduate & Post Graduate Dental Students

Course Coordinator:Dr.Nalini Aswath

#### Dr.Sarumathy

#### **Course Faculties with Qualification and Designation:**

1.Dr.Nalini Aswath M.D.S. Professor & Head, Oral Medicine & Radiology

2.Dr.T.Sarumathy.Professor,Oral Medicine & Radiology

### Course Curriculum/Topics with schedule (Min of 30 hours)

		Bharath Institute of Higher Education and Research		
		Sree Balaji Dental College & Hospital		
		Short Term Course on Radiographic Technology		
S.No.	Date	Time	Hour	
1	30.11.2017	Physics & Biology of Radiation	10am-	3
			1pm.	
2	1.12.2017	Radiation Safety and Protection	10am-	3
			1pm	
3	4.12.2017	Radiographic Anatomy of Head & Neck	10am-	3
			1pm	
4	5.12.2017	Film Based Imaging (Intra Oral & Extra Oral)	10am-	3
			1pm	
5	6.12.2017	Digital Imaging in Dentistry	10am-	3
			1pm	
6	7.12.2017	Basic Principles of Computerised Tomographic	10am-	3
	. •	Scan, Cone Beam Computerised Tomography	1pm	
7	8.12.2017	Basic Principles of Ultrasound, Magnetic	10am-	3
		Resonance Imaging	1pm	
8	11.12.2017	Basic Principles of Positron Emission	10am-	3
		Tomography, Single Photon Emission	1pm	
		Computerised Tomography		
9	12.12 .2017	Interventional Radiology in Dentistry	10am-	3
			1pm	
10	13.12.2017	Quality Assurance in Dental Radiology	10am-	3
			1pm	
		Total hours		30

#### **REFERENCE BOOKS:**

- 1. Oral Radiology: Principles and Interpretation. Stuart C. White, Michael J. Pharoah.
- 2. Essentials of Dental Radiography and Radiology. Eric Whaites, Nicholas Drage. 6<sup>th</sup> Ed.

# Bharath Institute of Higher Education and Research Sree Balaji Dental College and Hospitals,

Participant list of Value-addedcourse: Short-term course on Radiologic Technology

Sl.No Reg.No		Reg.No	Name of the candidate
1		U11BD00	8 ANGELIN JEBASEELI V
2		U12BD01	
3		U13BD06	5 PERSIYA R
4		U13BD09	7 THANGASUDHA K B
5		U14BD013	
6		U14BD016	6 CHELLAMUTHUSUBBURAJ
7		U14BD026	
8		U14BD027	7 HABEEB MOHAMED AHNAFH S
9		U14BD042	
10		U14BD047	7 MANIKANDAPRABU N
11		U14BD050	MITHUNGUMAR B S
12		U14BD067	R DEEPIKA
13		U14BD069	RAJESH A
14		U14BD073	SAIKREETH S
15	1	U14BD080	SHARMILA DEVI M
16	τ	J14BD082	SHIRINE FATHIMA S
17	ι	J15BD006	ANDREW FRANCIS DEVOTTA
18	ι	J15BD007	ANUSUYA PANDIESWARI C
19	υ	J15BD008	APPADURAI P
20	U	J15BD009	ARAVIND J
21	U	15BD014	DHIVYADHARSHINI S
22	U	15BD015	DIVIRATH R
23	U	15BD016	DIVYA A
24	U	15BD017	DIVYA R
25	U	15BD018	DOMINIC S
26	U	15BD023	HARISH GOWTHAM S
7	U	15BD024	HEMA LATHA S

)		
28	U15BD025	HEMAPRIYA DARSINI J
29	U15BD026	JASIMA JOHARA A R
30	U15BD027	JEFFRIN TERESA S
31	U15BD028	JENITHA J
32	U15BD029	JENNY ROSHNI R
33	U15BD036	KASHMIRI CHOWDHURY
34	U15BD037	KAVIARASU V
35	U15BD038	KEERTHI PRIYA M
36	U15BD039	KEVIN SAMUEL V
37	U15BD043	MAYURI A P
38	U15BD044	MERITA JANSI P
39	U15BD045	MOHAMED NOOR RAASHIDHA P
40	U15BD046	MOHAMMED HARRIS S
41	U15BD054	NITHYA NANDHINI P
42	U15BD055	PAVITHRA D
43	U15BD056	PAVITHRA E
44	U15BD069	ROOHI SAMI
45	U15BD071	SAHANA K
46	U15BD072	SAI ABINAYA A
47	U15BD073	SAKTHI PRIYA D
48	U15BD074	SAKTHIVEL R
49	U15BD076	SATHYASEELAN. S
50	U15BD090	SURENDIRAN K
51	U15BD091	SWARAJ MOHANTY
52	U15BD092	T LOKESHWARI
53	U15BD096	VIJAYA RAGAVAN K B
54	U15BD099	VYSALI S S

Course: Short-term course on Radiologic Technology. Date: 30/11/2017
Name: Kanlinger and M
Name: Kaviyarasu V Reg No. VIS BD037 Department: oral Medicine & Radiology
<b>Q 1:</b> Please rate your overall satisfaction with the format of the course: a. Excellent b. Very Good c. Satisfactory d. unsatisfactory

**Q 2:** Please rate course notes:

- a. Excellent b. Very Good c. Satisfactory d. unsatisfactory
- Q 3: The lecture sequence was well planned
  - a. Excellent b. Very Good c. Satisfactory d. unsatisfactory

Q 4: The lectures were clear and easy to understand

a. Excellent b. Very Good c. Satisfactory d. unsatisfactory

Q 5:Please rate the quality of pre-course administration and information:
a. Excellent b. Very Good c. Satisfactory d. unsatisfactory

**Q 6:** Any other suggestions:

Comments:

<b>OPTIONAL Sect</b>	<b>jon:</b> Name <u>Kavî</u>	JANGEN. V			
Signature	and	Date	30	u	2017
	6		,		• /

13/12/2017

From Dr Nalini Aswath, Professor & Head, Department of Oral Medicine and Radiology, Sree Balaji Dental College and Hospitals, Bharath Institute of Higher Education and Research, Chennai.

To The Principal, Sree Balaji Dental College and Hospitals, Bharath Institute of Higher Education and Research, Chennai.

#### Sub: Completion of value-added course: Short-term course on Radiologic Technology

Dear Sir,

With reference to the subject mentioned above, the department has conducted the value-added course titled: Short-term course on Radiologic Technology from 30/11/2017-13/12/2017. We solicit your kind action to send certificates for the participants, that is attached with this letter. Also, I am attaching the photographs captured during the conduct of the course.

Kind Regards Dr.Nalini Aswath

1. Aw DANNES NALINI ASWATH, MDS. (Regd. No. 1990) Professor & Head of Department

Oral Medicine, Diagnosis, & Paricula Sree Bataji Dental College on Suspice

Signature of HOD with seal

Encl: Certificates Photographs

# Participation Certificate for VAC on Radiologic Technology



VAC on Radiologic Technology

